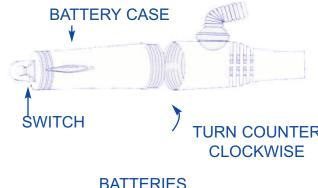
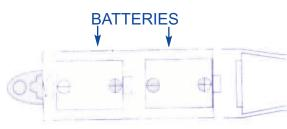
## DELUXE BATTERY POWERED SIPHON PUMP

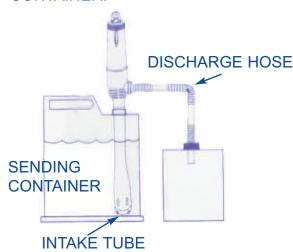
## OPERATING INSTRUCTIONS

INSERT BATTERIES AS SHOWN.





IMMERSE THE INTAKE (NON-FLEXIBLE) TUBE INTO THE SENDING CONTAINER.



- 3. INSERT DISCHARGE

  (FLEXIBLE) HOSE INTO THE

  RECEIVING CONTAINER OR FUEL TANK

  (HEATER)
- LEAVE PUMP UNATTENDED
  DURING OPERATION TURN
  SWITCH OFF BEFORE OVERFILLING.

TURN SWITCH ON - DO NOT



AREA .

6. STORE THE SIPHON PUMP OUTSIDE

MATERIALS OUTSIDE THE LIVING

THE LIVING AREA WITH HANDLE IN

BATTERIES.

UPWARD POSITION. REMOVE

## <u>DO NOT</u> RUN DRY. ONLY SWITCH ON AFTER SUBMERGING THE

**CAUTIONS** 

- BOTTOM OF PUMP IN KEROSENE.

  2. **DANGER: DO NOT** USE WITH
  GASOLINE, PAINT THINNER, CHEMICAL
- LIQUIDS. ACCEPTABLE FOR USE WITH NON-FLAMMABLE LIQUIDS SUCH AS KEROSENE, SOAPS, ETC.

SOLVENTS OR OTHER FLAMMABLE

KEROSENE, SOAPS, ETC.

3. WHEN USING WITH A KEROSENE

ALLOW TO COOL BEFORE

**HEATER-**

REFUELING.

\* FUEL HEATER OUTDOORS.

\* ALWAYS TURN HEATER OFF AND

- CLEAN UP ANY SPILLS.

  4. **DO NOT** LEAVE UNATTENDED DURING
- USE.
  5. **DO NOT** TAPE THE BUTTON TO

REMAIN IN THE "ON" POSITION.

Made in South Korea